




# The Gainsborough

Designed to offer a truly premium product to owners on a 12ft pitch, The Gainsboroughs offers a luxury lifestyle no matter what space you have available.








From the moment you first step foot in the Gainsborough, you can't help but notice its bold and contemporary design.


The star of the show is undoubtedly the kitchen - developed in response to Willerby Owners Club feedback, the Gainsborough offers 40% more storage space than ever before in a Willerby 12ft holiday home kitchen\*, with smart storage features including lowered cabinet plinths, pull out racks and canister shelves.

Also available in show-stopping 14ft models, its elegant design doesn't stop at the front-end living space, with both bedrooms boasting feature panelling, blue accent wall boards, and a striking co-ordinated bedding pack.




















Scan the QR code to view the Gainsborough 360

### What's included

Everything below is included in the Gainsborough as standard.

#### Exterior / structure

- Aluminium cladding standard colour Glace
- Energy efficient white PVCu double glazed windows and doors
- Wall-mounted exterior lights
- Double sliding patio doors
- Fully galvanised chassis

#### Interior features

- Central heating system featuring high-efficiency combi boiler
- Brushed chrome sockets and USB outlets

#### Lounge

- Two freestanding two seater sofas, one with fold-out sofa bed (L-shaped to three bed models)
- Scatter cushions
- · Coffee table
- Media unit with TV point and LED lighting
- Mirror
- Side table (two bed options only)

#### Dining area

 Freestanding dining table with upholstered chairs

#### Kitchen

- · Shaker style kitchen
- Carousel storage unit to corner base cabinet
- Tall vertical pull-out rack
- Integrated microwave
- Integrated 70/30 fridge-freezer
- Gas oven/grill with separate five burner hob
- Extractor fan
- · Under cabinet task lighting
- Glass display top cabinets with LED backlighting

#### Main bedroom

- King-size bed with upholstered headboard and lift-up storage system (double bed supplied in 40 x 12 three bed model)
- · Feature panelling
- Wardrobe

#### **Built to our**



See page 6

- Bedside cabinets
- Mirrored dressing area with LED backlight
- Coordinated bedding pack Grey and Yellow
- Ensuite WC
- Ensuite bathroom (14ft models only)

#### Twin bedroom(s)

- Single beds with headboards
- Bedside cabinet
- Mirrored dressing area
- Wardrobe
- Coordinated bedding pack Grey and Yellow

#### Family shower room

- Shower enclosure with thermostatically controlled shower
- Dual flush WC
- Wash basin

## Make it your own

Below is a list of all the extras available to truly personalise your home. We recommend ticking the ones you want so your park or distributor include these options when providing you with a quote.

Rigid vinyl options (see page 102)	Hive thermostat	European specification
CanExel® cladding options	Internet ready pack	Simply Better Sleep mattress upgrade pack
(14ft models only) (see page 102)	Work from home fold out desk coffee table	☐ Trace heating
Environmental Green rigid vinyl exterior with graphite windows	Footstool	Eco pack
(see page 102)	Gainsborough Lodge Specification - including	All electric specification
Integrated dishwasher (single appliance only in 12ft models)	CanExel® cladding and window frames in a choice of colours, Residential Specification	
Integrated washer/dryer (single appliance only in 12ft models)	BS 3632 (2015), and Gainsborough Lodge name badge (14ft models only)	

# Page | 63

# Floor Plans



35 x 12 • 2 bedroom • sleeps 6



38 x 12 • 2 bedroom • sleeps 6



40 x 12 • 3 bedroom • sleeps 8



40 x 14 • 2 bedroom • sleeps 6



43 x 14 • 3 bedroom • sleeps 8

### Key

















